Perimeter Words

This item is a digital download from Teacher Brain.

It is for use in one classroom only.

This item is bound by copyright laws and redistributing, editing, selling, or posting this item (or any part thereof) on the Internet are all strictly prohibited.

You cannot copy, reproduce, alter, modify, create derivative works, publicly display or steal intellectual property of any content from Teacher Brain resources.


Violations are subject to the penalties of the Digital Millennium Copyright Act. They will be investigated, and Teacher Brain shall have the right to take appropriate civil and criminal legal action.

Please note graphics and fonts used in this piece are from: Klara Viskova clipart, Graphics Factory, 1001 Free Fonts and School Fonts.

For many more resources, great prices and subscriptions, visit:

http://www.teacherbrain.com.au

Follow us on Facebook!

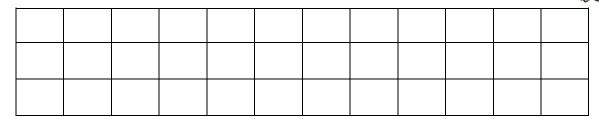


Thank you, and enjoy your download!

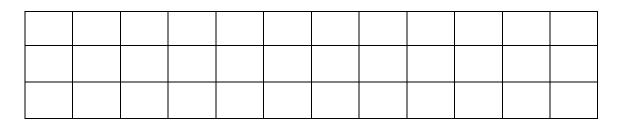
Perimeter Words

Write your words correctly in the grid (make sure tall letters go into the top boxes, etc). Outline around the words in the boxes carefully.

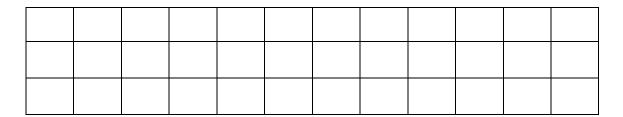
Work out the perimeter, and area.




Perimeter = ____ units Area = ___ squares



Perimeter = ____ units Area = ____ squares



Perimeter = ____ units Area = ___ squares



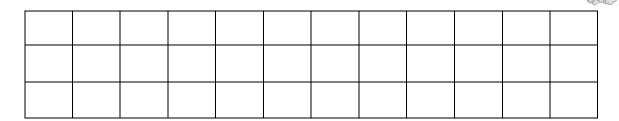
Perimeter = ____ units Area = ____ squares

© Teacher Brain 2013 TB

Perimeter Words

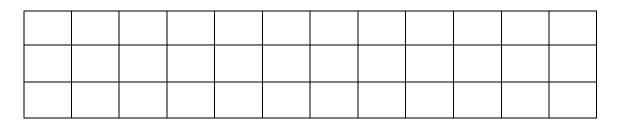
Write your words correctly in the grid (make sure tall letters go into the top boxes, etc). Outline around the words in the boxes carefully.

Work out the perimeter, and area.




Perimeter = ____ units

Area = _____ squares



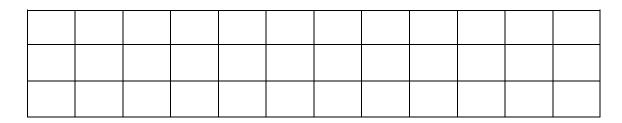
Perimeter = units

Area = squares



Perimeter = ____ units

Area = _____ squares



Perimeter = ____ units

Area = _____ squares

Perimeter Words Instructions

Some teachers call these pattern boxes, etc.

It is recommended that this activity is laminated.

This can be used for spelling, sight words, or classmate names.

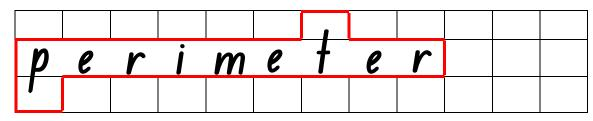
One letter is spaced out correctly in each column (tall letters reach the top box, tail letters go down into the bottom.)

Outline around the letters carefully in different coloured marker.

Count each line segment for the perimeter.

Count each box that contains a letter, or part of a letter for the area.

It should look like this:



Perimeter = 24 units

Area = 11 squares